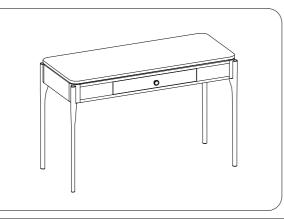


ASSEMBLY INSTRUCTIONS

Distributed by Furniture Values International, LLC

ITEM NO: I256-9150 Sofa / Writing Table

Thank you for purchasing this quality product. Be sure to check all packing material carefully for small parts that may come loose inside the carton during shipment.

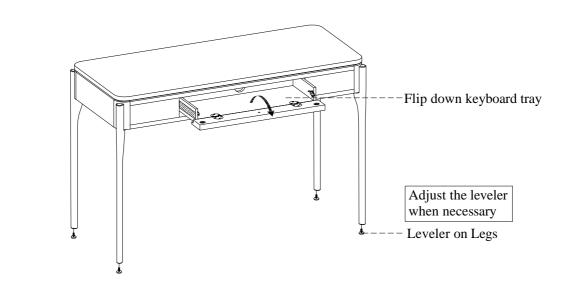


TOOLS REQUIRED (NOT PROVIDED)PHILLIPS SCREWDRIVER

HARDWARE LIST:				
No.	Description	Sketch	Quantity	
A	Bolt Ø1/4" x 1"	()	8 PCS	
В	Bolt Ø1/4" x 2"		4 PCS	
C	Lock Washer Ø1/4"	Ð	12 PCS	
D	Flat Washer Ø1/4" x 3/4"	0	12 PCS	
E	Allen Wrench 4mm		1 PC	
F	Knob	0P	1 PC	
G	Screw Ø5/32" x 1-1/4"	0	1 PC	

COMPONENTS LIST:				
No.	Description	Sketch	Quantity	
1	Case		1 PC	
2	Leg		4 PCS	

FUNCTIONALITY INSTRUCTION



BEFORE USING THIS PRODUCT PLEASE READ, UNDERSTAND, AND FOLLOW THESE INSTRUCTIONS. Save these instructions for future reference.

FOR INDOOR USE ONLY

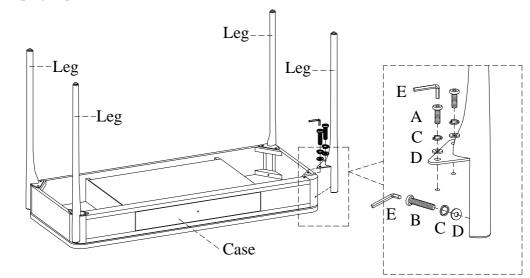


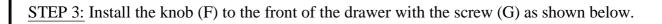
Distributed by Furniture Values International, LLC

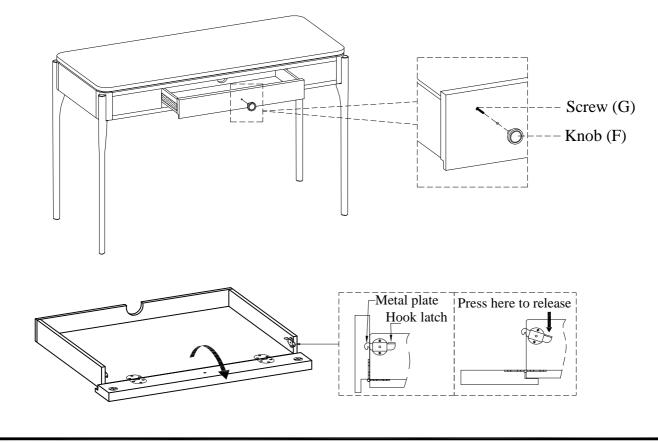
ITEM NO: I256-9150 Sofa / Writing Table

<u>STEP 1:</u> Put the case upside down on a soft surface.

<u>STEP 2</u>: Attach the legs to the case by using 8 bolts (A), 4 bolts (B), 12 lock washers (C) and 12 flat washers (D). Use the allen wrench (E) to completely tighten all bolts. Return the case to the upright position.







MADE IN VIETNAM