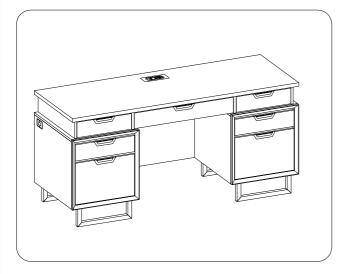


aspenhome

Distributed by Furniture Values International, LLC

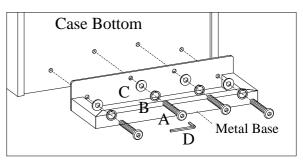
ITEM NO: IHP-316-FSL/KHA 66" Credenza Desk

Thank you for purchasing this quality product. Be sure to check all packing material carefully for small parts that may come loose inside the carton during shipment.

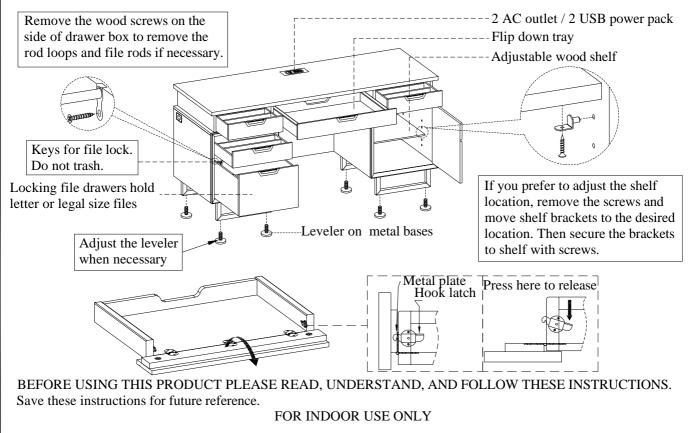


TOOLS REQUIRED (NOT PROVIDED)			
PHILLIPS SCREWDRIVER			
HARDWARE LIST:			
No.	Description	Sketch	Quantity
Α	Bolt Ø5/16"*1"		16 PCS
В	Lock Washer Ø5/16"	Ø	16 PCS
C	Flat Washer Ø5/16" *3/4"	0	16 PCS
D	Allen Wrench		1 PC
COMPONENTS LIST:			
No.	Description	Sketch	Quantity
1	Case	F	1 PC
2	Metal Base		4 PCS

<u>STEP 1:</u> Put the case backside down on a soft surface. Match the hole pattern on metal bases to the threaded inserts on the bottom and attach to the bottom of the case by using 16 bolts(A), lock washers(B) and flat washers(C). Turn the case to the upright position.



FUNCTIONALITY INSTRUCTION



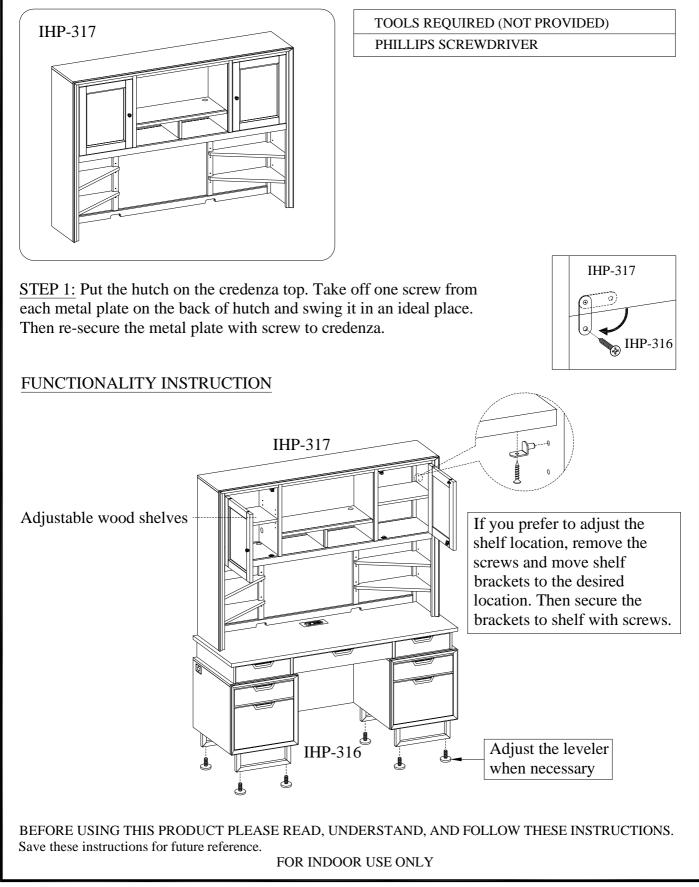
MADE IN VIETNAM



Distributed by Furniture Values International, LLC

ITEM NO: IHP-317-FSL/KHA 66" Credenza Hutch

Thank you for purchasing this quality product. Be sure to check all packing material carefully for small parts that may come loose inside the carton during shipment.



MADE IN VIETNAM