
ASSEMBLY INSTRUCTIONS

ITEM NO: I07-451N-WBR/PEP/BLK 1 Drawer NS

Thank you for purchasing this quality product. Be sure to check all packing material carefully for small parts that may come loose inside the carton during shipment.

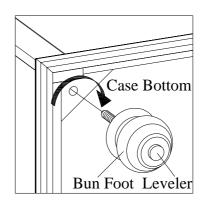


BEFORE USING THIS PRODUCT PLEASE READ, UNDERSTAND, AND FOLLOW THESE INSTRUCTIONS.

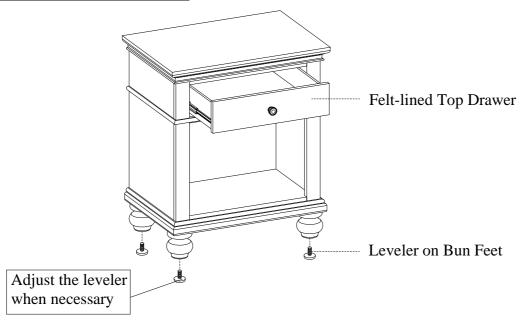
Save these instructions for future reference.

COMPONENTS LIST:			
No.	Description	Sketch	Quantity
1	Case	H	1 PC
2	Bun Foot		4 PCS

<u>STEP 1:</u> Put the case backside down on a soft surface, Attach the bun feet to the bottom of case, Turn the case to the upright position.



FUNCTIONALITY INSTRUCTION



FOR INDOOR USE ONLY