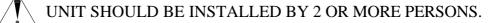
Distributed by Furniture Values International, LLC

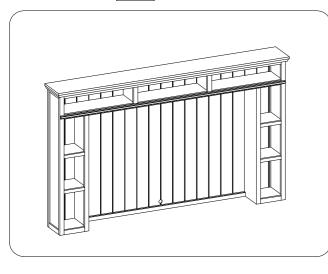
aspenhom

ah

ITEM NO: I641-296H-ABK/AWT 96" Hutch

Thank you for purchasing this quality product. Be sure to check all packing material carefully for small parts that may come loose inside the carton during shipment.

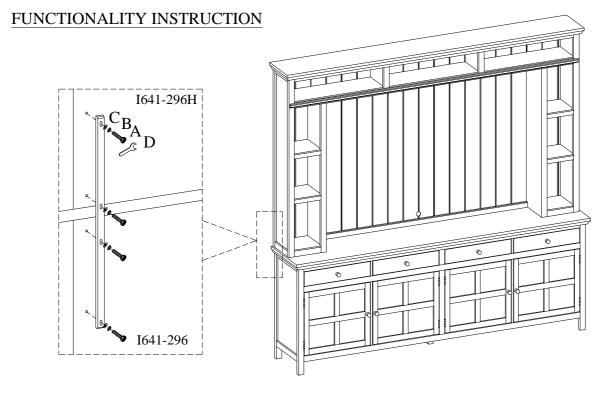




PHILLIPS SCREWDRIVER			
HAR	DWARE LIST:		
No.	Description	Sketch	Quantity
A	Bolt Ø1/4" x 1-1/4"		8 PCS
В	Lock Washer Ø1/4"	Ø	8 PCS
С	Flat Washer Ø1/4" x 3/4"	0	8 PCS
D	Hex Wrench	~~~	1 PC
COMPONENTS LIST:			
No.	Description	Sketch	Quantity
1	Hutch		1 PC
2	Wood Strip		2 PCS

TOOLS REQUIRED (NOT PROVIDED)

<u>STEP 1:</u> Position the hutch on the console. Attach the wood strips to the back of hutch and console by using 8 bolts (A), lock washers (B) and flat washers (C) with hex wrench (D). Completely tighten all bolts.



WARNING! Before using this product, please read, understand, and follow these instructions. Failure to follow each of these assembly instructions precisely may result in damage to the product and / or injury to the consumer.

FOR INDOOR USE ONLY