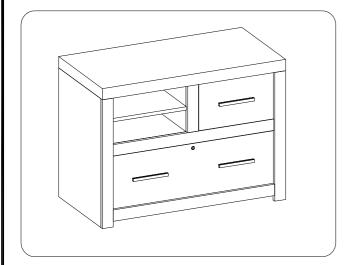
ASSEMBLY INSTRUCTIONS

ITEM NO: IML-378-GRY Combo File

Thank you for purchasing this quality product. Be sure to check all packing material carefully for small parts that may come loose inside the carton during shipment.



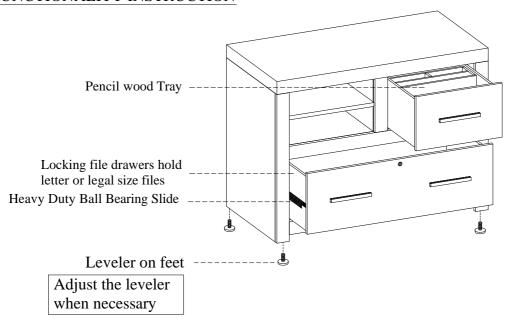
TOOLS REQUIRED (NOT PROVIDED)
PHILLIPS SCREWDRIVER

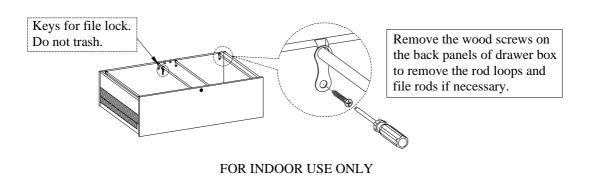
BEFORE USING THIS PRODUCT PLEASE READ, UNDERSTAND. AND FOLLOW THESE

Save these instructions for future reference.

INSTRUCTIONS.

FUNCTIONALITY INSTRUCTION





ASSEMBLY INSTRUCTIONS

ITEM NO: IML-378-GRY Combo File

Instruction for the File Drawer with Heavy Duty Ball Bearing Slides

To remove the drawer, please remove the set screws on two sides of the drawers. Push the tab in toward the drawer and lift up the drawer to move out.

To install the drawer, please extend the slides all the way out. Set the drawer box into cabinet rail and slide back so the drawer rail goes under the hook in cabinet rail. Then snap the tab into drawer rail and replace set screws.

